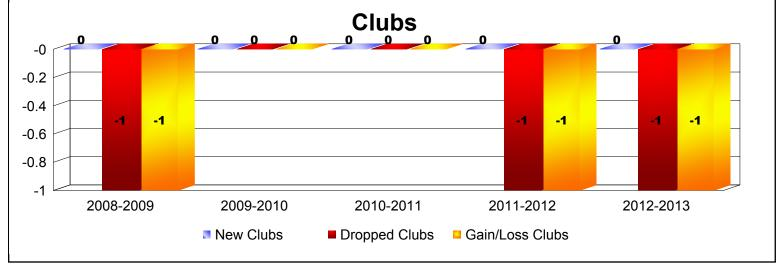
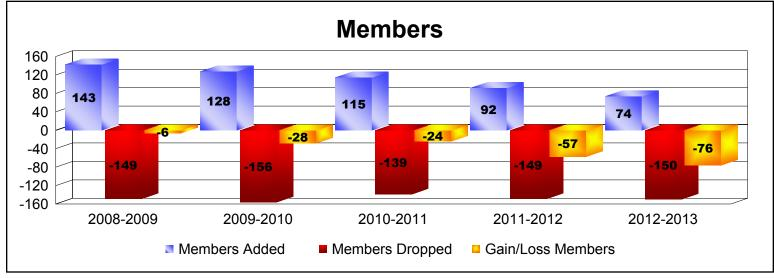
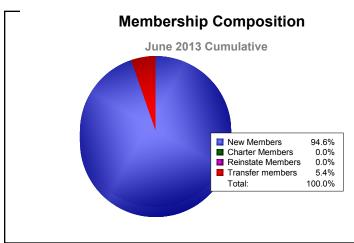
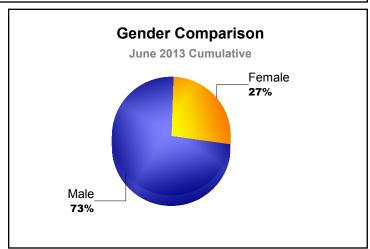
District 11 E1 As of June 2013 Cumulative

Year	New Clubs	Dropped Clubs	Gain/ Loss Clubs	New Members	Charter Members	Reinstate Members	Transfer Members	Total Member Added	Total Members Dropped	Gain/ Loss Members
2008-2009	0	-1	-1	128	0	7	8	143	-149	-6
2009-2010	0	0	0	111	0	5	12	128	-156	-28
2010-2011	0	0	0	99	0	9	7	115	-139	-24
2011-2012	0	-1	-1	87	0	3	2	92	-149	-57
2012-2013	0	-1	-1	70	0	0	4	74	-150	-76
Average	0	-1	-1	99	0	5	7	110	-149	-38









MBR0065 Page 1 of 1 9/12/2013 11:17:14AM